Polymer-Alloy Type Permanent Antistatic Agent for Polyolefin

PELESTAT 230

Preface

PELESTAT 230 is a polymer-alloy type permanent antistatic agent for polyolefin resins (e.g. polyethylene, polypropylene) which was developed by using an original Sanyo Chemical compatibilization technique.

This product imparts a permanent antistatic property to polyolefin while causing practically no lowering of the physical properties of the resins themselves. It is particularly suitable for blown films and sheets of polyethylene (PE), and films and sheets of polypropylene (PP).

Typical Properties

Property	Value	Remark	
Appearance	Pale yellow pellet	-	
Melting point	Approx. 163°C (325°F)	-	
Surface resistivity	Approx. $5 \times 10^7 \Omega$	ASTM D 257	
Thermal degradation temperature	Approx. 250°C (482°F)	*	

* The lowest temperature at which PELESTAT 230 begins to thermally decompose. (Measured using a thermal gravimeter in air)

Features

PELESTAT 230 has the following features:

- Imparts excellent antistatic and antifouling properties to polyolefin when the amount added is between 5 and 20 wt %.
- Imparts a permanent antistatic property to PE and PP for films and sheets while causing practically no lowering of the physical properties of the resins themselves.
- Exhibits a permanent antistatic property immediately after molding. The antistatic property in the resulting plastic minimally changes even after washing with water because it is a high-molecular-weight antistatic agent. In addition, it works even in low humidity due to its low dependency on humidity.
- This product dry-blended with polyolefin can be directly molded into the final product without a kneading process because this product exhibits excellent dispersibility in polyolefin, particularly PE.

Application Methods

1. General Procedure

As shown in Figure 1, polyolefin and PELESTAT 230 are dry-blended using a blender. This blend is then molded into the final product using an appropriate molder (e.g. injection molding machine). Fillers and dispersants can be added during the dry-blending if necessary.

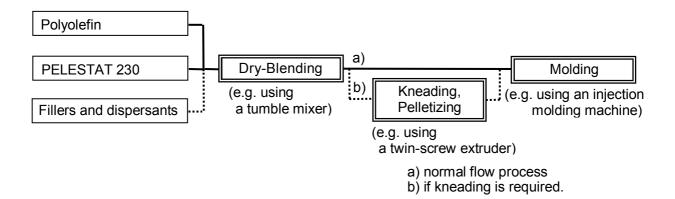


Figure 1. General Procedure for Application of PELESTAT 230

2. Amount to be Used

The standard amount of PELESTAT 230 is between 5 and 20 wt %. Determine the optimal amount by referring to the results of its performance tests.

3. Kneading Conditions

Use a high share rate kneader (e.g. twin-screw extruder) if the kneading process is required. The standard kneading temperature is between 180°C and 230°C (356°F – 446°F). Determine the kneading temperature according to the resin applied.

- 2 -

4. Drying of PELESTAT 230

- This product can be immediately used after the factory sealed package is opened because this product is packed under moisture-proof conditions.
- Drying is necessary when the factory sealed package is kept unsealed for several hours because this product has some hygroscopic properties.

The following are examples of the conditions for drying.

We recommend that you should use a hopper dryer or dehumidifying dryer during the molding process. (because there is a possibility that fisheyes, blisters and silver streaking will occur on molded products of PELESTAT 230 and resins if the water content of the mixture exceeds 500 ppm).

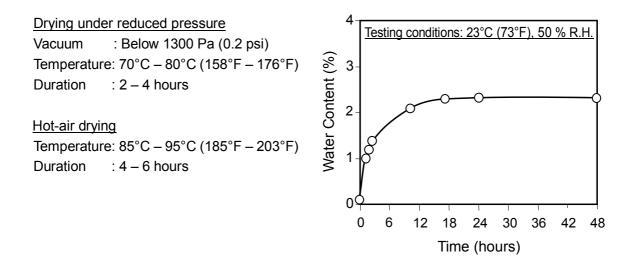


Figure 2. Hygroscopic Properties of PELESTAT 230

Precaution Against Mishandling

 In the case of using resins at molding temperatures below 170°C (338°F), PELESTAT 230 may not fuse, possibly resulting in poor effectiveness. Furthermore, in case of using resins at molding temperatures above 240°C (464°F), this product may thermally decompose, possibly resulting in poor effectiveness.

The recommended molding temperature is between 170°C and 230°C (338°F – 446°F).

• Depending on the kind of resin, this product may have an influence on the resin's physical properties including mechanical properties. Test their influence on each other's physical properties beforehand to ensure that there are no problems.

Performance Tests

The examples on pages 4 to 8 are the results of performance tests using polyolefin mixed with PELESTAT 230.

This product imparts a permanent antistatic property to polyolefin that cannot be attained by any other conventional blend-type, low-molecular-weight antistatic agent. Furthermore, this product minimally affects the physical properties of polyolefin because this product is highly compatible with it.

1. Application to low-density Polyethylene (LDPE)

A. Relationship Between Amount of PELESTAT 230 and Resulting Surface Resistivity

LDPE containing PELESTAT 230 is highly antistatic when the amount of this product added is between 5 and 20 wt %. Refer to Figure 3 and determine the optimal amount according to the desired surface resistivity.

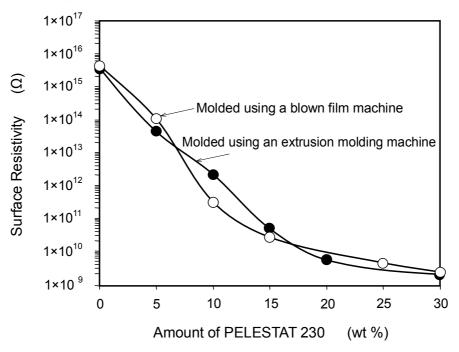


Figure 3. Relationship Between Amount of PELESTAT 230 and Surface Resistivity

Materials and Methods:

Materials:

Blown film machine

A predetermined amount of PELESTAT 230 was dry-blended with the LDPE and the mixture was molded using a blown film machine [die temperature: approx. 180°C (356°F)] into films 50 µm (approx. 2.0 mils) in thickness.

Extrusion molding machine

A predetermined amount of PELESTAT 230 was dry-blended with the LDPE and the mixture was molded using an extrusion molding machine [die temperature: approx. 200°C (392°F)] into sheets 100 μ m (approx. 3.9 mils) in thickness.

Method:

Each sample was kept at 23°C (73°F), 50 % R.H. for 24 hours. Then, the surface resistivity of each was measured using a megohmmeter according to ASTM D 257.

B. Effect on Surface Resistivity When Washed with Water (Evaluation of Durability of Antistatic Effect)

The surface resistivity of the LDPE blended with PELESTAT 230 minimally changes, remaining antistatic even when washed with water. This product imparts a permanent antistatic property that cannot be attained by any other conventional blend-type, low-molecular-weight antistatic agent, which loses its antistatic property after being washed with water approximately three times.

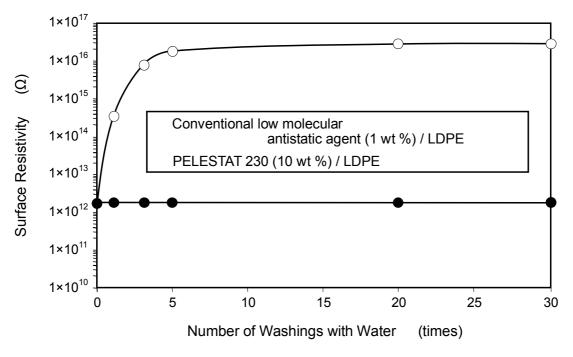


Figure 4. Effect on Surface Resistivity When Washed with Water

Materials and Methods:

Materials:

PELESTAT 230 (10 wt %) / LDPE

PELESTAT 230 (10 wt %) was dry-blended with the LDPE, and the mixture was then molded using an extruder [die temperature: approx. 200°C (392°F)] into sheets 100 µm (approx. 3.9 mils) in thickness.

Conventional low-molecular-weight anionic antistatic agent (1 wt %) / LDPE

A conventional blend-type, low-molecular-weight antistatic agent, a Sanyo Chemical product, was applied. It was dry-blended with the LDPE, and the mixture was kneaded using a twinscrew extruder at approx. 220°C (428°F). These samples were prepared by using the molding method described above.

Method:

Each sample was submerged in water and its surface was rubbed with a cotton cloth. The samples were dried under reduced pressure [133 Pa (0.02 psi)] at 70°C (158°F) for 2 hours and were kept at 23°C (73°F), 50 % R.H. for 24 hours. The surface resistivity was measured using a megohmmeter according to ASTM D 257. This process was repeated according to the number of washings with water as described in Figure 4.

C. Effect of Humidity on Surface Resistivity

The surface resistivity of the LDPE blended with PELESTAT 230 minimally changes even in low humidity due to this product's low dependency on humidity. Conversely, an LDPE blended with any other conventional low-molecular-weight antistatic agent loses its antistatic property in low humidity.

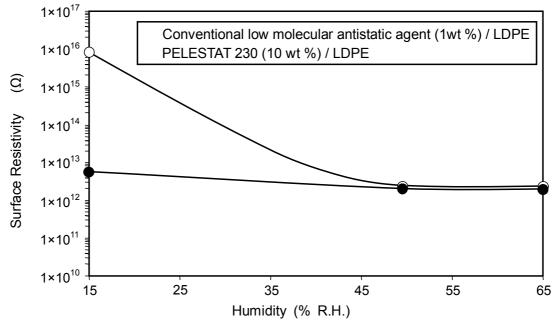


Figure 5. Effect of Humidity on Surface Resistivity

Materials and Methods:

Materials:

See Figure 4. Method:

Each sample was kept at 23°C (73°F) at a predetermined humidity for 24 hours. Then, the surface resistivity of each was measured using a megohmmeter according to ASTM D 257.

D. Effect on Resin Physical Properties

As shown in Table 1, PELESTAT 230 minimally affects the LDPE physical properties.

Table 1. Effect on LDPE Physical Properties

Property	Method	PELESTAT 230 (10 wt %) / LDPE	LDPE				
Surface resistivity Ω	ASTM D 257	3 × 10 ¹¹	> 10 ¹⁶				
Melt flow rate (10 min, 190°C, 21.18 N)	ASTM D 1238	3	2				
Tensile strength MPa (psi)	ASTM D 638	22 (3190)	20 (2900)				
Fracture elongation %	ASTM D 638	600	580				
Haze %	JIS K 7105	35	34				
Total light transmittance %	JIS K 7105	86	86				

Materials and Methods:

Materials:

Surface resistivity

PELESTAT 230 (10 wt %) was dry-blended with the LDPE and the mixture was molded using an extruder [die temperature: approx. 200°C (392°F)] into sheets 100 µm (approx. 3.9 mils) in thickness. LDPE was also molded under the same conditions.

Melt flow rate

The above molded materials were cut into pellets, and used as samples.

Other mechanical properties

Samples were prepared under the same conditions except that the predetermined size described in ASTM D 638 was applied to measure the tensile strength and fracture elongation.

Methods:

See the methods described in Table 1.

(The testing method for surface resistivity is described in Figure 3.)

E. Dispersibility of PELESTAT 230 in LDPE

As shown in Figure 6, PELESTAT 230 is finely dispersed in the LDPE.



Figure 6. Transmission Electron Micrograph of Molding (TEM photo) Composed of PELESTAT 230 (10 wt %) and LDPE

[Explanation of Photograph] Black stripes: PELESTAT 230 Figure 6 is a magnification (approx. 10,000 times) of a section of the PELESTAT 230 (10 wt %) / LDPE mixture described in Figure 4.

2. Application to PP

A. Effect on Resin Physical Properties

As shown in Table 2, PELESTAT 230 imparts a permanent antistatic property to the PP. The compatibility of this product with this resin is excellent, and the physical properties of this resin show minimal change.

Property		Method ASTM No.	PELESTAT 230 (10 wt %) / PP	PP		
Surface resistivity	Ω	D257	5 × 10 ¹¹	> 10 ¹⁶		
Tensile strength	MPa (psi)	D638	55 (7975)	55 (7975)		
Fracture elongation	%	D638	700	700		

Table 2. Effect on PP Physical Properties

Materials and Methods:

Materials:

PELESTAT 230 (10 wt %) / PP

- Surface resistivity: Two kinds of materials were extruded [die temperature: approx. 220°C (428°F)] according to the multi-layer T-die technique and molded into a sheet, having three layers (layer ratio =1:8:1), 100 µm (approx. 3.9 mils) in thickness. A mixture of PELESTAT 230 (10 wt %) and the PP was in the surface layers, and PP by itself was in the core layer.
- Others: Samples were prepared by the same method described above except that the predetermined size described in ASTM was applied.

PP

Samples were prepared under the same conditions described above except that PP was only used.

Methods:

See the ASTM No. described in Table 1.

(The testing method for surface resistivity is described in Figure 3.)

Examples of Applications

PELESTAT 230 has been used as a permanent antistatic agent in polyolefin in the following applications:

- Blown films, sheets, trays, etc. for electric and electronic parts.
- House hold electrical goods, office equipment, etc.
- Floor materials, protector films, base materials for tapes, etc.

Patent Registered

US 6,552,131

Hazards Description

PELESTAT 230 is a polyether-polyolefin block copolymer.

This product is insoluble in water.

This product has no flash point (by COC) below 230°C (446°F).

UN dangerous goods regulations are not applied to this product.

Vapor or fume from molten material causes eye and nose irritation.

Based on data from a similar product by Sanyo Chemical, this product may have low acute oral toxicity and may have no acute dermal irritation.

Acute oral toxicity (rat): LD₅₀> 2,000 mg/kg (similar product)

Acute dermal irritation (rabbit): Non-irritant (similar product)

This product is for industrial use only.

Important :

Before handling this product, refer to the Material Safety Data Sheet for recommended protective equipment, and detailed precautionary and hazards information.

This brochure has been prepared solely for information purposes. Sanyo Chemical Industries, Ltd. extends no warranties and makes no representations as to the accuracy or completeness of the information contained herein, and assumes no responsibility regarding the suitability of this information for any intended purposes or for any consequences of using this information. Any product information in this brochure is without obligation and commitment, and is subject to change at any time without prior notice. Consequently anyone acting on information contained in this brochure does so entirely at his/her own risk. In particular, final determination of suitability of any material described in this brochure, including patent liability for intended applications, is the sole responsibility of the user. Such materials may present unknown health hazards and should be used with caution. Although certain hazards may be described in this brochure, Sanyo Chemical Industries, Ltd. cannot guarantee that these are the only hazards that exist.

For detailed information, please contact Sales & Marketing Dept. of Resins Industry, Sanyo Chemical Industries, Ltd.

E-mail: sanyoproduct@sanyo-chemical.com URL: http://www.sanyo-chemical.co.jp/ Address: No.10 Chuo Bldg., 5 - 6, Honcho 1 - chome, Nihonbashi, Chuo - ku, Tokyo 103 - 0023, Japan

A040901